

Promulgation Guide for Students

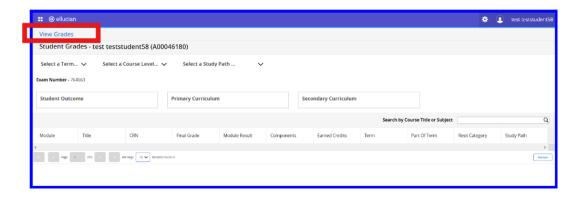
February 2025

You have completed any coursework and exams, or both, and will receive an email from Registry when your results are available to view. You will use your existing DCU email address and password to access your results via the link provided by Registry. Results will be available online for 30 days after they are published.

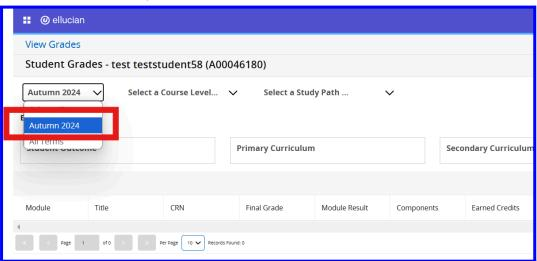
Step by step guide

Step1

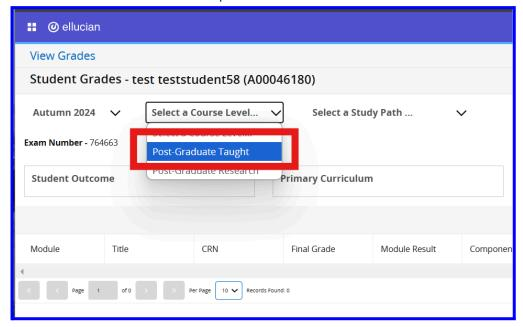
The email from Registry will include a link where you can view your results.



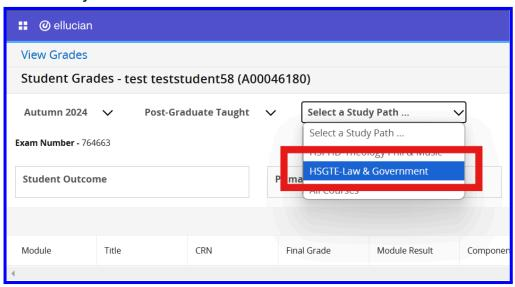
Step 2Select **Term** from the drop-down menu.



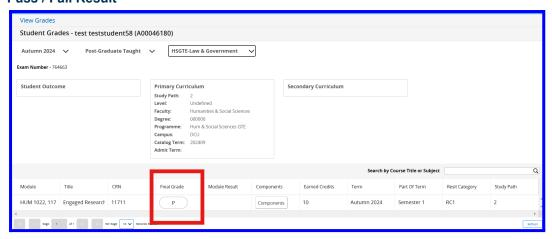
Step 3Select a Course Level from the drop down menu.



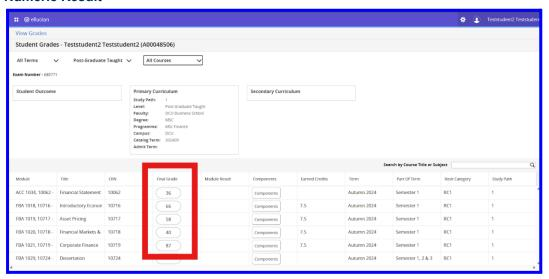
Step 4
Select a Study Path



Step 5 View Your Results in the Final Grade box Pass / Fail Result

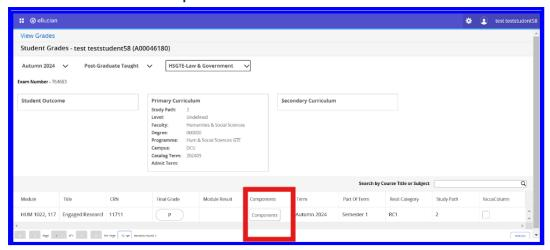


Numeric Result



Step 6

You can double click on Components for more detailed information.



You can click on Coursework to go back to the main results screen.



For more information, please see the email you have received from Registry or check out the Registry website. For queries, please contact examinations@dcu.ie. Thank you.